
# **FOR LEASE**

Maple Business Park is a secure light industrial estate comprising of numerous units and yards. Located on Church Lane in Burstow the estate is close to Gatwick airport and Crawley.







Refurbished light industrial/warehouse of steel frame construction comprising of warehouse and office space. Located close to M23 and Gatwick Airport Maple Business Park is an established development. The unit include an area of mezzanine storage above the office space.


- 24/7 Access
- 24 hour security
- Three phase electricity supply
- Roller shutter loading door
- Office space and Mezzanine storage
- 5,572 square feet
- AVAILABLE NOW

Flexible Lease terms available



**Tel:** 0208 226 0050

## Unit 2B Maple Business Park, Church Lane, Burstow, Horley, RH6 9TG






#### **ACCOMMODATION**

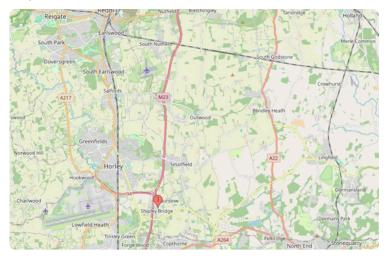
Open plan warehouse style space accessed by roller shutter door. Separate office space with mezzanine storage area above, wc facilities, kitchenette. The unit totals 5,572 square feet.

#### **EPC RATING**



### **LOCATION**

J10 - M23 - 3 miles
Gatwick Airport - 5 miles
Crawley - 4.9 miles
J7 - M25 -13.9 miles
Central London -32.5 miles
Brighton -29.5 miles



#### **TERMS**

Rent £15.00 per sq ft exclusive. Service Charge is applicable and currently £1.24 per sq ft. The property is elected for VAT. Business Rates and small power payable.



## **CONTACT**

#### **David Gibbon**

Email: david.gibbon@tgeproperty.co.uk

**Phone:** 0208 226 0050

Website: www.tgeproperty.co.uk

VIEWINGS BY APPOINTMENT ONLY

